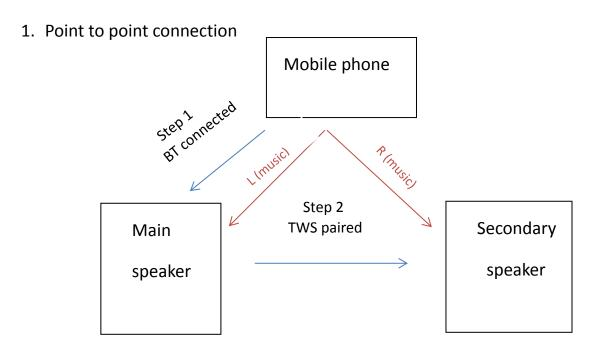
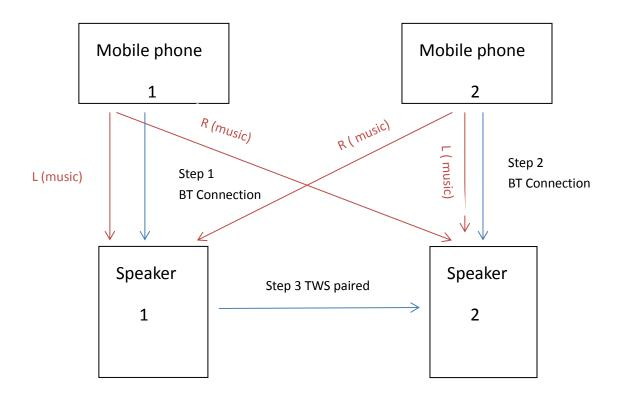
TWS connection methods:



2. Multi-points connection



OD-975 (TWS) User Manual

I. Point to point connection

- 1. Turn on one of the two speakers (main speaker) and press "

 " remote to select Bluetooth mode
- 2. Enable Bluetooth on your mobile, search the speaker name "PURE OD975" and connect (once speaker is connected with one mobile device, it cannot be discovered by other mobile devices)
- 3. Turn on another speaker (secondary speaker) and press " " remote to select Bluetooth mode
- 4. Long press "TWS" button on remote for 3 seconds towards both two speakers one after another until you hear "dudu" sound from both speakers. Once two speakers are successfully paired, a "di" sound will be heard

<u>Remarks:</u> Once the two speakers are successfully paired, the system will memorize and set to auto pairing mode if the units are restarted. A "di" sound will be heard if auto pairing is successful. (You will just need to repeat above 1-3, because the secondary speaker will be paired to the main speaker automatically after it's tuned on).

- 5. You can play with two speakers as left and right channels.
- 6. Two speakers will be re-paired automatically once restart the two units and the main speaker will be re-connected with the last mobile device that been connected before speakers are turned off.

Remarks:

- 1. If need to connect with a new mobile device, it will require the previous mobile device to disconnect with the main speaker by either short pressing "TWS" button on remote or disconnecting the main speaker on Bluetooth setting of the mobile device.
- If the previous mobile device is beyond the Bluetooth working distance, the main speaker can also be discovered and connected by the new mobile device after 1 minute.

II. Multi-points connection

- 1. Turn on one of the two speakers (speaker 1) (and press " ⁸ " remote to select Bluetooth mode
- 2. Enable Bluetooth on mobile 1, search speaker 1 name "PURE OD975" and connect (once speaker is connected with one mobile device, it cannot be discovered by other mobile devices)

- 3. Turn on another speaker (speaker 2) and press " 8" remote to select Bluetooth mode
- 4. Enable Bluetooth on mobile 2, search speaker 2 name "PURE OD975" and connect (once speaker is connected with one mobile device, it cannot be discovered by other mobile devices)
- 5. Long press "TWS" button on remote for 3 seconds towards both two speakers one after another until you hear "dudu" sound from both speakers. Once two speakers are successfully paired, a "di" sound will be heard

<u>Remarks:</u> Once the two speakers are successfully paired, the system will memorize and set to auto pairing mode if the units are restarted. A "di" sound will be heard if auto pairing is successful. (You will just need to repeat above 1-4, because speaker 2 will be paired to speaker 1 automatically after it's tuned on).

- 6. Either mobile 1 or mobile 2 can play with two speakers as left and right channels
- 7. Two speakers will be re-paired automatically once restart the two units and the two speakers will be re-connected with the last mobile devices that been connected before speakers are turned off.

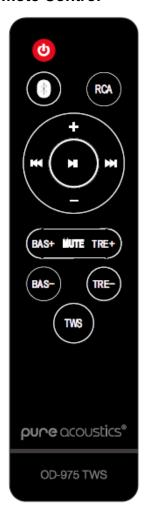
Remarks:

- 3. If need to connect with a new mobile device, it will require the previous mobile device(s) to disconnect with the speaker(s) by either short pressing "TWS" button on remote or disconnecting the speaker(s) on Bluetooth setting of the mobile device(s).
- 4. If the previous mobile device(s) is/are beyond the Bluetooth working distance, the speaker(s) can also be discovered and connected by the new mobile device after 1 minute.

III. Pair and unpair the two speakers

Long press "TWS" button for 3 seconds towards both two speakers one after another to pair with the two speakers and long press "TWS" button for 3 seconds again to unpair.

Remote Control



- 1. Short press "Power" button to open; Long press "Power" for 3 seconds to enter into standby mode
- 2. Short press "Bluetooth" button, enter into Bluetooth mode.
- 3. Short press "RCA" button, enter into RCA mode.
- 4. Short press "Mute" button, Mute or Un-mute
- 5. Short press "Vol+" button, increase the volume; short press "Vol-" button, decrease the volume
- 6. Short press "/<<" button, select previous song; short press ">>/" button, select next song
- 7. Press '▷ / II', to play; Press again '▷ / II', to pause.
- 8. Short press "BAS+", increase bass; short press "BAS-", decrease bass.
- 9. Short press "TRE+", increase treble; short press "TRE-", decrease treble.

10. Long press "TWS" button for 5 seconds to pair or unpair two speakers; short press "TWS" button to disconnect mobile device(s) with speaker(s).